MicroProfile LRA

The MicroProfile community and its contributors

1.0-RC3, April 12, 2021

Table of Contents

Copyright	2
Eclipse Foundation Specification License	2
Disclaimers	2
Introduction	4
Motivation	5
The solution	6
The Model.	6
Java Annotations for LRAs	
Quick overview of annotations	
Configuration parameters	12
The LRA Context	13
Setting the context on outgoing JAX-RS requests	13
Setting the context on JAX-RS responses	13
Starting and Ending LRAs	13
Discovering the Outcome of an LRA	
Compensating Activities	
Participant marker annotations method signatures	25
JAX-RS methods	25
Non-JAX-RS participant methods	26
Non-JAX-RS afterLRA method	27
Eventual compensations	28
Nesting LRAs	
Timing out LRAs.	
Leaving an LRA	
Reporting the status of a participant	
Forgetting an LRA	32
Reactive Support	
Recovery Requirements	37
Release Notes for MicroProfile LRA 1.0	
Appendix 1: Selected Javadoc API Descriptions	40
LRA Annotation	40
Leave Annotation	50
Compensate Annotation	52
Complete Annotation	56
Status Annotation	60
ParticipantStatus	63

Specification: MicroProfile LRA

Version: 1.0-RC3 Status: Draft

Release: April 12, 2021

Copyright

Copyright (c) 2018, 2021 Eclipse Foundation.

Eclipse Foundation Specification License

By using and/or copying this document, or the Eclipse Foundation document from which this statement is linked, you (the licensee) agree that you have read, understood, and will comply with the following terms and conditions:

Permission to copy, and distribute the contents of this document, or the Eclipse Foundation document from which this statement is linked, in any medium for any purpose and without fee or royalty is hereby granted, provided that you include the following on ALL copies of the document, or portions thereof, that you use:

- link or URL to the original Eclipse Foundation document.
- All existing copyright notices, or if one does not exist, a notice (hypertext is preferred, but a textual representation is permitted) of the form: "Copyright (c) [\$date-of-document] Eclipse Foundation, Inc. <<ur>

Inclusion of the full text of this NOTICE must be provided. We request that authorship attribution be provided in any software, documents, or other items or products that you create pursuant to the implementation of the contents of this document, or any portion thereof.

No right to create modifications or derivatives of Eclipse Foundation documents is granted pursuant to this license, except anyone may prepare and distribute derivative works and portions of this document in software that implements the specification, in supporting materials accompanying such software, and in documentation of such software, PROVIDED that all such works include the notice below. HOWEVER, the publication of derivative works of this document for use as a technical specification is expressly prohibited.

The notice is:

"Copyright (c) [\$date-of-document] Eclipse Foundation. This software or document includes material copied from or derived from [title and URI of the Eclipse Foundation specification document]."

Disclaimers

THIS DOCUMENT IS PROVIDED "AS IS," AND THE COPYRIGHT HOLDERS AND THE ECLIPSE FOUNDATION MAKE NO REPRESENTATIONS OR WARRANTIES, EXPRESS OR IMPLIED, INCLUDING, BUT NOT LIMITED TO, WARRANTIES OF MERCHANTABILITY, FITNESS FOR A PARTICULAR PURPOSE, NON-INFRINGEMENT, OR TITLE; THAT THE CONTENTS OF THE DOCUMENT ARE SUITABLE FOR ANY PURPOSE; NOR THAT THE IMPLEMENTATION OF SUCH CONTENTS WILL NOT INFRINGE ANY THIRD PARTY PATENTS, COPYRIGHTS, TRADEMARKS OR OTHER RIGHTS.

THE COPYRIGHT HOLDERS AND THE ECLIPSE FOUNDATION WILL NOT BE LIABLE FOR ANY DIRECT, INDIRECT, SPECIAL OR CONSEQUENTIAL DAMAGES ARISING OUT OF ANY USE OF THE

DOCUMENT OR THE PERFORMANCE OR IMPLEMENTATION OF THE CONTENTS THEREOF.

The name and trademarks of the copyright holders or the Eclipse Foundation may NOT be used in advertising or publicity pertaining to this document or its contents without specific, written prior permission. Title to copyright in this document will at all times remain with copyright holders.

Introduction

The proposal introduces annotations and APIs for services to coordinate long running activities whilst still maintaining loose coupling and doing so in such a way as to guarantee a globally consistent outcome without the need to take locks on data.

Motivation

In a loosely coupled service based environment there is sometimes a need for different services to provide consistency guarantees. Typical examples include:

- order processing involving three services (take order, bill customer, ship product). If the shipping service finds that it is out of stock then the customer will have been billed with no prospect of receiving the item.
- an airline overbooks a flight which means that the booking count and the flight capacity are inconsistent.

There are various ways that systems overcome such inconsistency but it would be advantageous to provide a generic solution which handles failure conditions, maintains state for those flows that span long periods of time and ensures that remedial activities are called correctly.

Traditional techniques for guaranteeing consistency in distributed environments has focused on XA transactions where locks may be held for long periods thereby introducing strong coupling between services and decreasing concurrency to unacceptable levels. Additionally, if such a transaction aborts then valuable work which may be valid will be rolled back. In view of these issues an alternative approach is desirable.

Goals

- support long running actions
- · no strong coupling between services
- allow actions to finish early
- allow some parts of a computation to be cancelled without affecting other parts of the computation (nested activities)
- guarantee execution of compensating actions if a business activity is cancelled

The solution

We propose a compensation based approach in which participants make changes visible but register a compensatory action which is performed if something goes wrong. We call the model LRA (short for Long Running Action) and is based on work done within the OASIS Web Services Composite Application Framework Technical Committee, namely Long Running Action transaction model, but updated to be more suited for use in microservice based architectures.

In the LRA model, an activity reflects business interactions: all work performed within the scope of an activity is required to be compensatable and the protocol ensures that when the activity terminates then either all work will be accepted or will be compensated, i.e. the activity's work is either performed successfully or undone. For example, when a user reserves a seat on a flight, the airline reservation centre may take an optimistic approach and actually book the seat and debit the user's account, relying on the fact that most of their customers who reserve seats later book them; the compensation action for this activity would be to un-book the seat and credit the user's account. How services perform their work and ensure it can be undone if compensation is required are implementation choices and is not exposed to the LRA model which simply defines the triggers for compensation actions and the conditions under which those triggers are executed. In other words, the LRA protocol is concerned only with ensuring participants obey the protocol necessary to make an activity compensatable and is intended to better model interactions between microservices. Issues such as isolation of services between potentially conflicting activities and durability of service work are assumed to be implementation decisions. Although this may result in non-atomic behaviour for the overall business activity, other activities may be started by the service to attempt to compensate in some other manner.

The Model

The model concerns participants (aka compensators), a logical coordinator and a client. A client starts a new LRA via an annotation which results in the creation of a new LRA. When a business service does work that may have to be later compensated it enlists a participant with the LRA which, when the client later closes or cancels the LRA, operates on behalf of the service to undo the work the service performed within the scope of an LRA or to compensate for the fact that the original work could not be completed. The following diagram shows the sequence of events that this model implies:

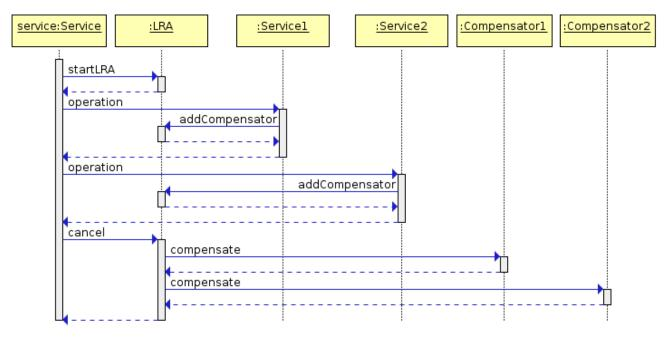


Figure 1. LRA Protocol Sequence

The participants will be invoked in the following way when the LRA terminates:

- **Success**: the client has closed the LRA and the activity has completed successfully. All participants (including ones enlisted with any LRAs nested under the top level LRA) that are associated with the LRA are informed that the activity has terminated and they can perform any necessary cleanup.
- Fail: the client has cancelled the LRA and the activity has completed unsuccessfully. All participants that are registered with the LRA will be invoked to perform compensation in the reverse order [1: Note that calling participants in reverse order does not guarantee that the compensation actions will be performed in strict sequential order since participants are allowed to indicate that the compensation is in progress and will complete at some future time. Furthermore a participant can indicate that it failed to compensate, or could be unavailable in which case it will be periodically retried (out of order).]. The LRA forgets about all participants that indicated they operated correctly. Otherwise, compensation may be attempted again (possibly after a period of time) or alternatively a compensation violation has occurred and must be logged. Each service is required to log sufficient information in order to ensure (with the best effort) that compensation is possible even in the event of failures. Note that compensation violations include the case where a participant completes when asked to compensate.

Similar remarks apply to completion violations.

Interposition (nesting) and reliably storing the state of participants allows the system to drive a consistent view of the outcome and to take recovery actions in the event of failure, but allowing always the possibility that recovery isn't possible which must be logged or flagged for the administrator and manual intervention may be necessary to restore an application's consistency.

A LRA and a participant both follow similar state models (with slightly different wording to indicate that the states refer to the LRA as a whole rather than to individual participants):

Active: the LRA exists and has not been asked to close or cancel yet

- Cancelling: the LRA is currently being cancelled
- Cancelled: the LRA has successfully cancelled
- FailedToCancel: at least one participant was not able to compensate
- Closing: the LRA is currently being closed
- Closed: the LRA has closed
- FailedToClose: at least one participant was not able to complete

Note that the model also allows parties to be reliably notified when LRAs reach one of the final states. Such parties are referred to as LRA listeners (in contrast to participants).

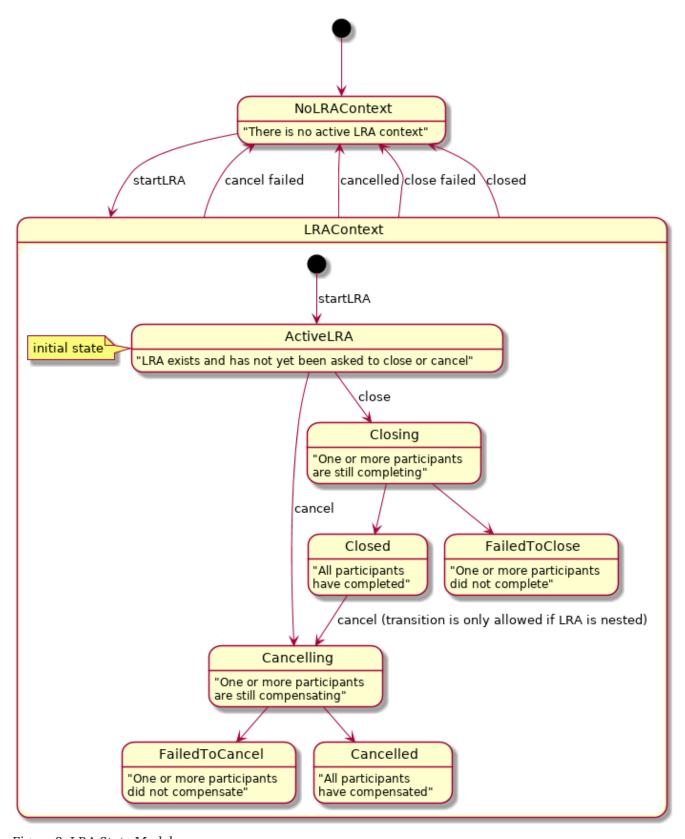


Figure 2. LRA State Model

And the participants state model has the following states:

- Active: the participant exists and has not been asked to compensate or complete yet
- Compensating: a participant is currently compensating for the work that it performed during the LRA.
- Compensated: a participant has successfully compensated for the work that it performed during

the LRA.

- FailedToCompensate: the participant was not able to compensate for the work it did during the LRA.
- Completing: the participant is tidying up after being told to complete.
- Completed: the participant has confirmed that it has finished tidying up.
- FailedToComplete: the participant was unable to tidy-up some resources it allocated during the LRA.

When a participant joins an LRA it is said to be enlisted and enters the state model in the Active state.

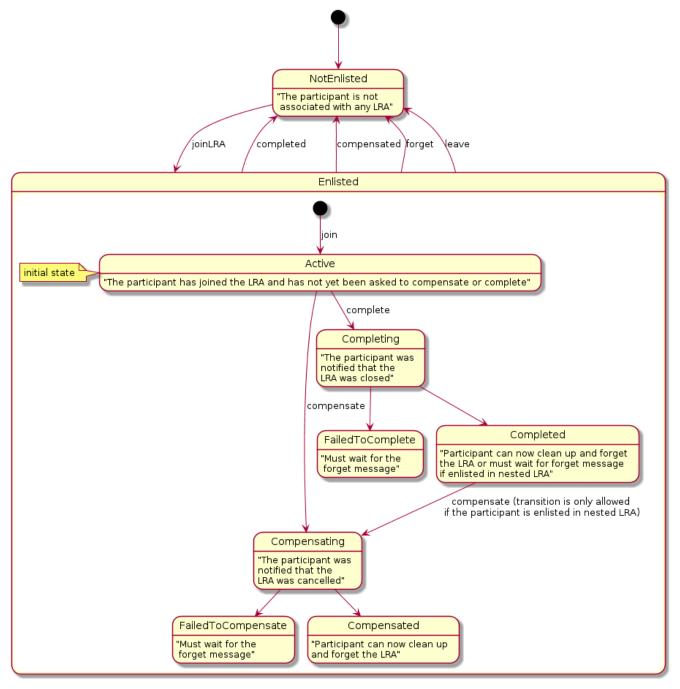


Figure 3. Participant State Model

Note that when the LRA has been asked to cancel it enters the state Cancelling and will eventually

ask all registered participants to enter the state Compensating. A similar remark applies to the LRA state Closing and participant state Completing.

The participant can be enlisted only once per LRA instance. When participant is about to be enlisted multiple times (e.g., client calls the same <code>@LRA</code> method several times) the follow-up enlistments of such participant MUST be ignored.

Different usage patterns for LRAs are possible, for example LRAs may be used sequentially and/or concurrently, where the termination of one LRA signals the start of some other unit of work within an application. Additionally, speculative execution of work can be supported by nesting LRAs, some of which can be cancelled independently of the parent LRA whilst others are closed based on the outcome of other LRAs. LRAs are units of compensatable work and an application may have as many such units of work operating simultaneously as it needs to accomplish its tasks. Furthermore, the outcome of work within LRAs may determine how other LRAs are terminated. An application can be structured so that LRAs are used to assemble units of compensatable work and then held in the active state while the application performs other work in the scope of different (concurrent or sequential) LRAs. Only when the right subset of work (LRAs) is arrived at by the application will that subset be confirmed; all other LRAs will be told to cancel (complete in a failure state).

In the rest of this proposal we specify an API for controlling the life cycle of and participation in LRAs:

Java Annotations for LRAs

Support for the proposal in MicroProfile is primarily based upon the use of Java annotations for controlling the life cycle of LRAs and of participants, i.e., the service developer annotates JAX-RS resources to specify how LRAs should be controlled and when to *enlist a class* as a participant.

Quick overview of annotations

The definitive documentation for how the annotations affect the behaviour of a running program is the javadoc and this specification should be read in conjunction with it. The annotations are defined in the org.eclipse.microprofile.lra.annotation package:

Annotation	Description
@LRA	Controls the life cycle of an LRA.
@Compensate	Indicates that the method should be invoked if the LRA is cancelled.
@Complete	Indicates that the method should be invoked if the LRA is closed.
@Forget	Indicates that the method may release any resources that were allocated for this LRA.
@Leave	Indicates that this class is no longer interested in this LRA.
@Status	When the annotated method is invoked it should report the status.
@AfterLRA	When an LRA has reached a final state the annotated method is invoked.

Briefly, these annotations are used as follows:

The application annotates some JAX-RS resource method with @LRA which determines whether the

method will run in the context of an LRA. Generally, if a method starts a new LRA, it will be closed when the method finishes execution (but elements of the annotation facilitate full control over the LRA life cycle).

If execution is to run with an active LRA and the associated class contains other methods annotated with <code>@Compensate</code> and <code>@Complete</code> then these methods will be associated with the active LRA. They will be invoked when the LRA is subsequently cancelled or closed. If the participant successfully compensates or completes then it may forget about the LRA. Otherwise, it should remember that it is still associated with the LRA and it MUST report the status of the association using values in the <code>ParticipantStatus</code> enum according to the participant state model defined earlier. It can report the status directly from the <code>@Compensate</code> or <code>@Complete</code> methods if they are idempotent, otherwise it MUST provide a method annotated with <code>@Status</code>.

If the participant is no longer associated with the LRA (because it has successfully compensated or completed or because it has left the LRA) it MAY return the 410 Gone HTTP status code from any of these methods.

If the participant knows it will never be able to compensate or complete then it MUST remember that it could not perform the requested action until explicitly told that it can clean up by providing a method annotated with <code>@Forget</code> (the requirement is marked MUST because message delivery is not guaranteed in a distributed system).

If multiple methods are annotated with the same annotation an arbitrary one will be chosen.

Configuration parameters

This specification has 1 configuration parameter which is retrieved using the MicroProfile Config principles.

```
mp.lra.propagation.active=true
```

The allowed values for the configuration parameter are defined by the MicroProfile Config converter for boolean: `values for true (case insensitive) "true", "1", "YES", "Y" "ON". Any other value will be interpreted as false.

When a JAX-RS endpoint, or the containing class, is not annotated with @LRA, but it is called on a MicroProfile LRA compliant runtime, the system will propagate the LRA related HTTP headers when this parameter resolves to true. The behaviour is similar to the LRA. Type SUPPORTS (when true) and NOT_SUPPORTED (when false) values but only defines the propagation aspect. In other words the class does not have to be a participant in order for the LRA context to propagate, i.e., such propagation of the header does not imply that the LRA is in any particular state, and in fact the LRA may not even correspond to a valid LRA.

Also, there is no validation performed in any form of the LRA related HTTP headers. They are just propagated on an outgoing request in the case the configuration value resolves to true. All values for the headers defined in org.eclipse.microprofile.lra.annotation.ws.rs.LRA.LRA_HTTP_CONTEXT_HEADER and org.eclipse.microprofile.lra.annotation.ws.rs.LRA.LRA_HTTP_PARENT_CONTEXT_HEADER needs to be

propagated.

Because of this last statement, an implementation does not need to guard against "spoofing of LRA ids": security is specifically not defined in the specification and it is up to implementers to define the security elements of their approach.

The LRA Context

When a method (that is annotated with any of the annotations defined in this specification) is invoked in the context of an LRA, its identifier (of type <code>java.net.URI</code>) MUST be made available to the business logic. This LRA identifier is referred to as the active context.

For JAX-RS resource methods the LRA identifier is made available to the business method (via standard JAX-RS mechanisms, i.e., a JAX-RS <code>@Context</code> annotation or by injecting a JAX-RS header param with the name specified by the Java constant <code>LRA_HTTP_CONTEXT_HEADER</code> as defined in the LRA annotation class. This header is referred to as the <code>context header</code>.

When using non-JAX-RS based @Complete and @Compensate methods (see Non-JAX-RS participant methods) this identifier is passed as a method parameter.

The implementation MUST propagate the active context on outgoing JAX-RS requests.

If an LRA is propagated to a resource that is not annotated with <code>@LRA</code> then the implementation looks at the configuration parameter <code>mp.lra.propagation.active</code> to decide if the LRA context information in the header must be propagated with the outgoing requests (value evaluates to <code>true</code>, the default) or not (value evaluates to <code>false</code>).

The user is allowed to manually assign the context header on JAX-RS requests and responses:

Setting the context on outgoing JAX-RS requests

If the context is set on an outgoing JAX-RS request then it becomes the active context for that invocation. When the invocation returns the context that was active before the invocation once again becomes the active context.

Setting the context on JAX-RS responses

A resource is allowed to manually set the context header on JAX-RS responses. Users should be careful when using this capability since this context will overwrite whatever the implementation has set.

Starting and Ending LRAs

The life cycle of an LRA is controlled via the LRA annotation (@LRA).

The annotation MUST be applied to JAX-RS annotated methods, classes, superclasses or interface methods otherwise it has no effect. It determines whether or not the JAX-RS method will run in the context of an LRA and controls whether or not:

• any incoming context should be suspended and if so if a new one should be started.

- to start a new LRA.
- to end any LRA context when the method ends.
- to throw an exception if there should be an LRA present on method entry.
- to end an LRA if the method returns particular HTTP status codes.
- to enlist the class as a participant of the LRA.

If the incoming context has already ended or does not exist the method will immediately return 410 Gone HTTP status code.

Similarly, if any of the preconditions listed in the Type element (see LRA.Type) of the LRA annotation are not met then the method will immediately return 412 Precondition Failed HTTP status code.

When the @LRA annotation is defined multiple times, this is the order of precedence

- On the JAX-RS method itself.
- On the class declaration containing the JAX-RS method.
- On the method declaration of a superclass.
- On the method declaration of an interface.

More specifically, when the JAX-RS method and the class containing the JAX-RS method both have the <u>QLRA</u> annotation, the one from the JAX-RS method should be used.

If the method is to run in the context of an LRA then the annotated class MUST also contain a method annotated with one or both of <code>@Compensate</code> and <code>@AfterLRA</code>. If the <code>@Compensate</code> annotation is present then the class (aka participant or compensator) will be enlisted with the LRA. If the <code>@AfterLRA</code> annotation is present then the class will be notified when the LRA reaches one of the final LRA states. In the case that the class contains a <code>@Compensate</code> annotated method, this means that before executing the <code>@LRA</code> annotated method, the implementation must be able to guarantee that the participant has been or will eventually be registered with the LRA. This implies that the LRA is effectively validated as being active since it is not possible to enlist with an inactive LRA. There is an exception to this statement if the LRA is nested and in the <code>Closed</code> state (since the transition <code>Closed → Cancelling</code> is permitted). In this case, the method invocation will be allowed to proceed provided that the participant is already registered with the LRA (please refer to the <code>javadoc</code> for the <code>NESTED</code> value of the <code>LRA#value()</code> element for more information about this situation, in particular if the method invocation causes the LRA to close then the <code>@Complete</code> annotated method, if present, is not called again). And if the participant is not registered with the LRA then the caller of the LRA method will receive a 412 HTTP status response as described in the javadoc.

In the case that the class contains a <code>@AfterLRA</code> annotated method, this means that before executing the <code>@LRA</code> annotated method, the implementation must be able to guarantee that the listener will be notified about the outcome of the LRA. The practical consequence of these requirements is that the implementation must durably record that the participant/listener is associated with the LRA before allowing the business invocation to proceed.

Enlisting with an LRA means that the instance will be notified when the current LRA is subsequently cancelled or closed (if the class also contains a method annotated with @Complete). In

addition, the implementation MUST generate a URI for this participant and make it available to the business method (on which the LRA annotation is defined) via a JAX-RS header param with the name defined by the Java constant LRA_HTTP_RECOVERY_HEADER as defined in the LRA annotation (github link). The header MUST also be made available to the application whenever any of the participant callbacks are invoked. The application is free to ignore this header. Enlisting in an LRA is explained in more detail in a later section of this document.

It is the LRA. Type element of the LRA annotation that provides a fine-grained control over the LRA for the duration of the execution of the annotated method and the reader should consult the javadoc for details.

Bear in mind that the LRA annotation is expected to be used with JAX-RS which expects the Response being the method return type. If a 200 OK response is to be returned then the method can return any data type that it desires. The specification does not discuss what happens when an uncaught exception is thrown from the <code>@LRA</code> annotated method. It's up to the framework to transform the thrown exception to the JAX-RS Response error status code. It's a usual practice the <code>RuntimeException</code> to be transformed to the <code>5xx</code> Response status code.

The LRA annotation can be used to control whether or not the LRA context should be closed when the method finishes (see the javadoc for the LRA#end() element for details).

The LRA annotation can be used to control whether or not the LRA context should be cancelled when the method finishes (see the javadoc for the LRA#cancelOn() and cancelOnFamily elements for details).

When an LRA is present, its identifier MUST be made available to the business logic via request and response headers as described earlier (using a header name specified in the Java constant LRA_HTTP_CONTEXT_HEADER).

The following is a simple example of how to start an LRA and how to receive a notification when the LRA is later cancelled (@Compensate is invoked) or closed (@Complete is invoked):

```
@Path("/")
@ApplicationScoped
public class SimpleLRAParticipant
{
    @LRA(LRA.Type.REQUIRES_NEW)
    @Path("/performInLRA")
    @PUT
    public void doInTransaction(@HeaderParam(LRA_HTTP_CONTEXT_HEADER) URI lraId)
   {
        /*
        * Perform business actions in the context of the LRA identified by the
        * value in the injected JAX-RS header. This LRA was started just before
        * the method was entered (REQUIRES_NEW) and will be closed when the
        * method finishes at which point the completeWork method below will be
         * invoked.
         */
    }
    @Complete
    @Path("/complete")
    @PUT
    public Response completeWork(@HeaderParam(LRA_HTTP_CONTEXT_HEADER) URI lraId)
    {
        /*
         * Free up resources allocated in the context of the LRA identified by the
        * value in the injected JAX-RS header.
         * Since there is no @Status method in this class, completeWork MUST be
         * idempotent and MUST return the status.
         return Response.ok(ParticipantStatus.Completed.name()).build();
    }
    @Compensate
    @Path("/compensate")
   @PUT
    public Response compensateWork(@HeaderParam(LRA_HTTP_CONTEXT_HEADER) URI lraId)
   {
        /*
        * The LRA identified by the value in the injected JAX-RS header was
         * cancelled so the business logic should compensate for any actions
        * that have been performed while running in its context.
         * Since there is no @Status method in this class, compensateWork MUST be
         * idempotent and MUST return the status
         return Response.ok(ParticipantStatus.Compensated.name()).build();
   }
}
```

The example also shows that when an LRA is present its identifier can be obtained by reading the request headers.

The next example demonstrates how to execute business logic in the context of a new or existing LRA (the bookTrip method) and to close it in a different method (the confirmTrip method) using the LRA end element. [Note that this specification supports nested contexts so if there was already a context present on method entry it is possible that it is nested - if the business logic needs to do any special actions for nested contexts, it should inject the LRA_HTTP_PARENT_CONTEXT_HEADER header and check whether the value is null].

The example also shows how to configure the LRA to be automatically cancelled if the business method returns the particular HTTP status codes identified in the cancelOn and cancelOnFamily elements:

```
@LRA(value = LRA.Type.REQUIRED, // if there is no incoming context a new one is
created
       cancelOn = {
           Response.Status.INTERNAL_SERVER_ERROR // cancel on a 500 code
       },
       cancelOnFamily = {
           Response.Status.Family.CLIENT_ERROR // cancel on any 4xx code
       },
       end = false) // the LRA will continue to run when the method finishes
 @Path("/book")
 @POST
 public Response bookTrip(@HeaderParam(LRA_HTTP_CONTEXT_HEADER) URI lraId,
                           @HeaderParam(LRA_HTTP_PARENT_CONTEXT_HEADER) URI parentLRA)
{
      if (parentLRA != null) { // is the context nested
         // code which is sensitive to executing with a nested context goes here
      }
      . . .
 }
 @LRA(LRA.Type.MANDATORY, // requires an active context before method can be executed
       end = true) // end the received LRA when the method finishes
 @Path("/confirm")
 @PUT
  public Booking confirmTrip(@HeaderParam(LRA_HTTP_CONTEXT_HEADER) URI lraId,
                           @HeaderParam(LRA_HTTP_PARENT_CONTEXT_HEADER) URI parentLRA,
                           Booking booking) throws BookingException {
      if (parentLRA != null) { // is the context nested
          // code which is sensitive to executing with a nested context goes here
      }
 }
```

The end = false element on the bookTrip method forces the LRA to continue running when the method finishes and the end = true element on the confirmTrip method forces the LRA (started by the bookTrip method) to close the LRA.

Discovering the Outcome of an LRA

As remarked in the previous section, a JAX-RS resource method runs with an active context depending upon the value specified in the <code>@LRA</code> annotation. The final state of this LRA can be discovered by marking one of the other methods in the class with the <code>@AfterLRA</code> annotation. When the LRA enters a terminal state, the method will be passed the id of the LRA together with the LRAStatus (see the javadoc for the <code>@AfterLRA</code> annotation for more information). Note that the final states of an LRA are defined by the LRA state model and it would be a specification violation if the implementation calls the method when the LRA is not in a final state. Further information about method signatures and JAX-RS response codes is given below in section JAX-RS methods.

Note that the resource does not need to be a participant in order to receive this notification. Therefore, in the following resource definition, although no method is annotated with <code>@Compensate</code>, if the method called <code>activityWithLRA</code> is invoked then the method <code>notifyLRAFinished</code> will be called when the LRA finishes:

```
@Path("/")
@ApplicationScoped
public class BusinessResource {
    @PUT
    @Path("/work")
    @LRA(value = LRA.Type.REQUIRES NEW)
    public Response activityWithLRA(@HeaderParam(LRA_HTTP_CONTEXT_HEADER) URI lraId) {
        // perform a business action in the context of lraId
        return Response.ok().build();
    }
    @PUT
    @Path("/after")
    @AfterLRA // method is called when the LRA associated with the method
activityWithLRA finishes
    public Response notifyLRAFinished(@HeaderParam(LRA_HTTP_ENDED_CONTEXT_HEADER) URI
lraId, // we use the LRA_HTTP_ENDED_CONTEXT_HEADER because the LRA_HTTP_CONTEXT_HEADER
may contain a newly started LRA
                                      @HeaderParam(LRA_HTTP_PARENT_CONTEXT_HEADER) URI
parentLRA,
                                      LRAStatus status) {
        if (parentLRA != null) { // is the context nested
            // code which is sensitive to executing with a nested context goes here
        }
        switch (status) {
            case Closed:
                // the LRA was successfully closed
        }
    }
}
```

Compensating Activities

As remarked elsewhere, the LRA specification attempts to enforce some of the traditional guarantees provided by transactional systems such as atomicity (all or nothing) whilst relaxing others, such as isolation of work amongst participants. The characteristic of strong consistency of data (the system can only be observed to transition between consistent states) is also relaxed in favour of what is referred to as eventual consistency. The LRA specification ensures atomicity and eventual consistency by placing certain requirements on the entities that participate in the protocol which we now discuss (further details of these responsibilities can be found in the javadoc for the participant annotations).

The application developer indicates which method to use for a compensating activity by marking it with the <code>@Compensate</code> annotation. Whenever the associated resource is invoked in the context of an LRA, the method corresponding to this <code>@Compensate</code> method MUST be enlisted with the LRA: enlistment means that if the LRA is subsequently cancelled then the compensation method MUST be invoked.

The specification does not mandate when this method is invoked but it does guarantee that it will eventually be called (this is the precise meaning of the term eventual consistency as used in this specification). Under failure conditions the system will keep retrying until it is certain that the participant has been successfully notified.

The LRA model supports both synchronous and asynchronous programming models. For example, if a compensating activity is brief then the synchronous model may be appropriate as the following code snippet shows. The snippet also shows how the compensating code can check for a nested context (by reading the injected LRA_HTTP_PARENT_CONTEXT_HEADER header):

```
@Compensate // marks this method as the callback to use if the LRA cancels
@Path("/compensate")
QPUT // the implementation will only invoke the callback using HTTP PUT
public Response compensateForAPreviousAction(
           @HeaderParam(LRA_HTTP_CONTEXT_HEADER) URI lraId,
           @HeaderParam(LRA_HTTP_PARENT_CONTEXT_HEADER) URI parentLRA) {
    if (parentLRA != null)
        // A nested context is being cancelled.
        // Code which is sensitive to executing with a nested context goes here.
        // Nested contexts are explained in detail in a later section.
        // Generally only the @Complete handler will be sensitive to executing
        // with a nested context (because Compensated is a final state in the
        // LRA participant model whereas the Completed state is contingent upon
        // the parent completing).
    }
    // perform business logic which compensates for any previous work performed
    // in the context of the LRA
    getActivity(lraId).setCompensated();
```

```
// If the compensation was successful then the participant can safely clean
        // up. But if the participant failed to compensate is must remember that it
        // failed until explicitly told it may forget about the LRA (via the forget
        // method below).
        if (compensationWasSuccessful) {
            return Response.ok().build();
       } else {
            // return one of the other status codes
       }
   }
    @Complete // marks this method as the callback to use if the LRA closes
    @Path("/complete")
   @PUT
    public Response cleanupAfterAPreviousAction(
               @HeaderParam(LRA_HTTP_CONTEXT_HEADER) URI lraId,
               @HeaderParam(LRA HTTP PARENT CONTEXT HEADER) URI parentLRA) {
       // business logic for handling the closing LRA (provided by the business
developer)
        if (parentLRA != null)
            // A nested context is being closed.
            // Code which is sensitive to executing with a nested context goes here.
            // Note that if a nested context is closed but the parent context is later
            // cancelled then any work performed when the nested context was active
            // must still be capable of being compensated for. Therefore,
            // even though no more work will be executed with the nested context, the
            // business logic must remember how to compensate for any work it did do
            // (until it is explicitly told to forget about the nested context via the
            // forget method below).
            getActivity(lraId).setProvisionallyCompleted();
        } else {
            getActivity(lraId).setFullyCompleted();
        }
        if (completionWasSuccessful) {
            return Response.ok().build();
        } else {
            // return one of the other status codes
        }
    }
   @Forget
   @Path("/forget")
   @DELETE
    public Response forget(@HeaderParam(LRA_HTTP_CONTEXT_HEADER) URI lraId,) {
                           @HeaderParam(LRA_HTTP_PARENT_CONTEXT_HEADER) URI parentLRA)
```

```
{
        if (parentLRA != null) {
            // Code which is sensitive to executing with a nested context goes here.
            // As mentioned in the comment in the @Complete method
(cleanupAfterAPreviousAction)
            // the participant may have saved some information about this LRA and this
            // forget callback is the opportunity for the participant to finally clean
Up.
            // Note that if instead the participant had compensated (in the method
            // compensateForAPreviousAction) then it should already have cleaned up
after it
            // successfully compensated (for the actions it performed in the context
of the LRA).
            // mark the activity as fully complete (note that if the participant
compensated
            // then this forget method would not be invoked).
            if (provisionallyComplete) {
                getActivity(lraId).setFullyCompleted();
            }
        }
    }
```

On the other hand, the compensating logic may involve concerted activities, perhaps even compensating in the context of another LRA. In this case, the protocol accommodates a more decoupled mode of operation - the following example shows how a compensating activity can be started in the background:

Here the business logic reports that the compensation is in progress by returning the 202 Accepted HTTP status code. Of course the system must still guarantee atomic outcomes, so the participant is responsible for reporting when it has finished compensating: it may do this by allowing the compensation method to be called multiple times in the context of the same LRA until the final state is known. But if the method compensatePreviousAction should not be called a second time (i.e., it is not idempotent) then the participant has the option of reporting its progress using the @Status annotation:

Notice that in this code example the participant is reporting progress using the appropriate ParticipantStatus enum according to the the participant state model.

But what if the business logic is unable to compensate for a previous action? In this case, the participant must remember that it was unable to compensate by reporting FailedToCompensate either via the compensate method using the 409 Conflict status code, for example:

or it can report the failure via the @Status method:

In the successful case the participant SHOULD clean up any resources it allocated in the context of the LRA (but note that if the LRA is nested the participant may need to delay fully cleaning up until it knows what the parent decided - please refer to the section which describes nested contexts for more detail). Any requests (including the current one) made in the context of the same LRA MAY return a 410 Gone status code.

In the failure case, the participant is responsible for remembering that it failed until it is explicitly told that it can clean up via the <code>@Forget</code> method:

The resource class MAY also contain a method marked with the <code>@Complete</code> annotation. If such a method is present then the method MUST be invoked when the associated LRA is closed (the participant can determine whether or not the closing context is nested by injecting the <code>LRA_HTTP_PARENT_CONTEXT_HEADER</code> header as described in the section about nested contexts). Again, the specification does not MANDATE when the method is called, just that it will eventually be invoked. Typically, the resource would use this call to perform any clean up actions. The method is optional since such clean up actions may not be necessary. For example, consider a system that just tracks hotel reservations and has operations for booking a room or cancelling the reservation (<code>@Compensate</code>). Since this system is passive, once a room is booked, it does not make any difference if the LRA is completed or not: the room will be unavailable for others. If it receives a call to <code>@Compensate</code> then it will free the room. But it won't do anything on <code>@Complete</code>.

In the case of a top level LRA, if the participant successfully compensates or completes then it may forget about the LRA. In the case of a nested LRA, the participant may or may not need to wait (depending upon the needs of the business logic) to see what the outcome of the top level LRA is. If the participant cannot compensate it should remember that it is still associated with the LRA in which case, if it is a JAX-RS method, it MUST report the status of the association using the appropriate JAX-RS response code and if it is a non JAX-RS based participant then it MUST report the status of the association using one of the values in the ParticipantStatus enum according to the the participant state model.

If the compensation and completion methods are not idempotent then there MUST be a method annotated with <code>@Status</code> which reports the status. Otherwise, the compensation and completion methods should return the status. If the participant is no longer associated with the LRA (because it has successfully compensated/completed) it MAY return the <code>410</code> <code>Gone</code> HTTP status code from any of these methods. If it knows it will never be able to compensate or complete then it MUST remember the fact until explicitly told that it can clean up by providing a method annotated with <code>@Forget</code> (the requirement is marked MUST because message delivery is not guaranteed in a distributed system).

If there is no <code>@Status</code> then the <code>@Compensate</code> or <code>@Complete</code> methods will continue to be invoked until the implementation knows it has the final status.

If the <code>@Compensate</code> or <code>@Complete</code> annotation is present on multiple methods then an arbitrary one is chosen.

The javadoc for the Compensate annotation provides more details about this annotation.

Similarly, the javadoc for the Complete annotation provides details about the @Complete annotation.

Participant marker annotations method signatures

The participant marker annotations are annotations that allow users to mark a method for the execution by the LRA implementation according to the the participant state model. These annotations are:

- @Compensate a method to be executed when the LRA is cancelled
- @Complete a method to be executed when the LRA is closed
- @Status a method that allow user to state status of the participant with regards to a particular I.RA
- @Forget a method to be executed when the LRA allows participant to clear all associated information

There is also a listener marker annotation:

• @AfterLRA — a method that will be reliably invoked when the LRA enters one of the final states

This specification differentiates two types of participant method definitions — methods associated with the JAX-RS resource method or the methods which are not bound to JAX-RS.

JAX-RS methods

The following table presents expectations that are placed on individual annotations when associated with JAX-RS resource methods:

Annotation	Required HTTP method	Expected status codes	Response
@Compensate	PUT	200, 202, 409, 410	see javadoc
@Complete	PUT	200, 202, 409, 410	see javadoc
@Status	GET	200, 202, 410	ParticipantStatus
@Forget	DELETE	200, 410	no expectations
@AfterLRA	PUT	200	no expectations

Please refer to the javadoc for each annotation for the description of the conditions under which the various JAX-RS response codes are returned.

Returning the status code 410, when appropriate - see the above table, has the same effect as status 200. The participant indicates with this response that it is no longer aware of the LRA identification but the implementation MUST assume that all required actions are performed, which is equivalent with return status 200, and that the participant already forgot about it (participant is allowed to

forget about a LRA identification when completely handled)

If the method annotated with <code>@AfterLRA</code> returns an unexpected HTTP status or never reaches the caller then the implementation MUST invoke the same method again.

If the annotated method returns an unexpected HTTP status code, the implementation MAY invoke the same method again with the following caveat: if there is no <code>@Status</code> method and the implementation receives an unexpected response code from either of the <code>@Compensate</code> or <code>@Complete</code> invocations then it MUST reinvoke the method. [Note that this caveat applies to the situation where the response is lost since the caller will not see the correct code].

Users are allowed to reuse existing JAX-RS endpoints for participant method definitions. In this case, the LRA implementation MUST ensure that invoking these methods outside of the implementation of the LRA specification will not influence any running LRA.

Specifically, developers should NEVER call any JAX-RS endpoint for participant callback methods (@Compensate, @Complete, @Status, @Forget, and @AfterLRA) where they add a header defined by the Java constant LRA_HTTP_RECOVERY_HEADER. This way, a developer can distinguish if the call is made by an end-user or the implementation and make sure that it will not influence the participant of the LRA when called directly.

Non-JAX-RS participant methods

When the participant annotations are applied to the non-JAX-RS resource methods they MUST adhere to these predefined signatures:

• Return type:

- void: successful execution is mapped to Compensated or Completed participant statuses, error execution is handled by exceptions thrown in the participant method
 - not applicable for @Status participant methods
- ParticipantStatus
- javax.ws.rs.core.Response: handled similarly as for JAX-RS participant methods
- java.util.concurrent.CompletionStage: with the parameter of any of the previously defined types
- **Arguments**: up to 2 arguments of types in this order:
 - java.net.URI: representing current LRA context identification
 - java.net.URI: representing potential parent LRA context identification

Declaring more than two arguments, different types of arguments or different return type for any non-JAX-RS method annotated with the participant marker annotation MUST result in the prohibition of the successful application startup (e.g., through the startup time runtime exception).

Please note that both arguments are optional but the order is required. This means that if only one argument is provided this argument will contain the value of the current active LRA context (not the parent LRA context in case of nested LRA).

Examples of valid signatures:

```
@Compensate
public void compensate(URI lraId, URI parentId)

@Complete
public Response complete(URI lraId)

@Status
public CompletionStage<ParticipantStatus> status(URI lraId)
```

Examples of invalid signatures:

```
@Compensate
public void compensate(String lraId, String parentId) // invalid types of arguments
@Compensate
public String compensate(URI lraId) // invalid return type
@Forget
public void forget(URI lraId, URI parentId, String additional) // too many arguments
```

If any of the described methods throws an exception, we distinguish two cases depending on the exception type:

- WebApplicationException the exception is mapped to the HTTP response it carries and then handled as defined in the section JAX-RS participant methods
- any other exception
 - @Compensate and @Complete results into FailedToCompensate or FailedToComplete participant states
 - @Status and @Forget as the participant may have already compensated (or completed) or may in the process of compensation (completion) the exception in these methods should result into failure condition (in JAX-RS this condition is represented by 500 return HTTP status code) which individual interpretation is left further unspecified.

In case the implementation of this specification exposes non-JAX-RS participant methods to be able to call them externally (e.g., the HTTP proxy) then it MUST protect every exposed method from unauthorized access. The specific security details are not specified.

Non-JAX-RS afterLRA method

A method annotated with <code>@AfterLRA</code> that is not a JAX-RS resource method MUST accept two arguments of type <code>URI</code> and <code>LRAStatus</code>, in that order. The first parameter holds an LRA context and the second parameter holds the final status of the LRA. If the signature does not conform to this requirement then the implementation MUST prohibit the successful startup of the application (e.g., through the startup time runtime exception).

An example of a valid signature is:

@AfterLRA
public void onLRAEnd(URI lraId, LRAStatus status)

Eventual compensations

If a resource cannot perform a compensation activity immediately the <code>@Compensate</code> method MUST report that the activity is still in progress using one of the following options:

- Return a CompletionStage or mark the method as asynchronous (using the javax.ws.rs.container.Suspended annotation). The future must report the final status when the stage completes (if it delivers an intermediate state then the implementation MUST use the @Status method if it exists, and if there is no such method it will reinvoke the @Compensate method). Please refer to the section about reactive support for more details.
- A JAX-RS method can return a 202 Accepted HTTP status code. If there is no @Status method then the response MAY provide a status URL in the HTTP Location header field so that the implementation can discover the final outcome. This URL, if present, MUST obey the requirements specified in the javadoc for the Status annotation. If the developer has not provided an @Status method nor a status URL then the implementation MUST reinvoke the @Compensate method (i.e., it MUST be idempotent).
- A non JAX-RS method can return ParticipantStatus.Compensating.

The @Status method, if present, MUST report the progress of the compensation.

Similarly, if the resource cannot perform a completion activity immediately.

Nesting LRAs

An activity can be scoped within an existing LRA using the <code>@LRA.Type.NESTED</code> annotation element value. Invoking a method marked with this annotation will start a new LRA whose behaviour is as follows:

- 1. A nested LRA can close or cancel independently of its parent.
- 2. A nested LRA which has closed must retain the ability to cancel the effects if the parent cancels. This requirement must be enforced by participants. If the participant has a Forget method then it MUST be invoked if the parent LRA is closed. The Forget method is described in the section Forgetting an LRA.
- 3. If a nested LRA cancels then all of its children must cancel (even if they closed see 2).
- 4. If a nested LRA closes then it, and all of its children, must close (but retain the ability to later compensate see 2).

The javadoc for the LRA annotation discusses this element in much more detail (look for the javadoc for the NESTED enum value of the LRA. Type element).

The concept of nested transaction contexts is not new and is present in a number of industry standards and research initiatives. Some notable examples include OASIS Web Services [2: OASIS LRA: https://www.oasis-open.org/committees/document.php?document_id=12794], extensions to the

concept of Sagas [3: Hector Garcia-Molina, Modeling long-running activities as nested sagas https://dl.acm.org/doi/10.5555/108798.108801] and the OMG's Additional Structuring Mechanisms footnote:[Additional Structuring Mechanisms for the OTS Specification, September 2000, https://www.omg.org/spec/OTS/About-OTS/

In the following example, the bookFlight method supports the presence of an incoming LRA context and if there is one present then (because of the NESTED annotation element) it books a flight in a new LRA nested inside the incoming context. Since the context is nested it can be cancelled independently of the parent LRA but can only be provisionally closed (contingent upon the parent closing).

On the other hand, if there is no incoming context present then (because of the NESTED annotation element) a new top level LRA is started.

In either case a new LRA is started which will be terminated when the bookFlight method returns.

Note that the mechanics of cancelling nested and top level LRAs is the same.

Timing out LRAs

The business logic may wish to control how long an LRA should remain active before it becomes eligible for automatic cancellation by providing values for the timeLimit and timeUnit element of the @LRA annotation. For example, to indicate that an LRA should automatically cancel after 100 milliseconds:

```
@LRA(value = LRA.Type.REQUIRED, timeLimit = 100, timeUnit = ChronoUnit.MILLIS)
@Path("/doitASAP")
@GET
@Produces(MediaType.APPLICATION_JSON)
public Response theClockIsTicking(
    @HeaderParam(LRA.LRA_HTTP_CONTEXT_HEADER) URI lraId) {...}
```

Furthermore, the ability to compensate or complete may be transient capabilities of a service so participants can also be timed out. When the timeout is reached, the LRA moves to the state Cancelling and all registered participants receive a Compensate call. The same actions are performed as in the case where the LRA is cancelled.

When a participant joins an existing transaction using the <code>@LRA(value = ···)</code> annotation, the timeout of the already active Long Running Action can be influenced by the <code>timeLimit</code> and <code>timeUnit</code> defined on this annotation. The implementation should calculate the moment in time the LRAs would become eligible for cancellation based on the time the request enters the JAX-RS method and the timeout information found in the <code>@LRA</code> annotation. When this moment is earlier than the moment calculated for the LRA at that time, this new moment becomes the timeout moment for the LRA. So when multiple participants define a timeout period, the earliest one will trigger the cancellation of the LRA.

Since the specification targets microservices running in different JVM's there are potential issues around how timing constraints are handled:

A timeout is a duration which results in some calculated end time. If different systems use different timezones or clock granularity then there is potential for different parts of the system to have different views of the current time. Therefore, implementations must be careful to avoid using absolute times and be aware that absolute synchronisation between clocks is not possible, and therefore, where possible, rely on a duration instead. If an absolute time is required then the recommendation is to use UTC which is a universal time standard to which all timezones can be canonically converted. This will provide some degree of alignment between clocks (where alignment means that clocks are only approximately globally synchronised).

Potential reasons for requiring absolute time values, as opposed to a duration, include:

- 1. When a failed server is restarted the implementation [of this specification] needs to calculate how long is left for timed LRAs to become eligible for cancellation based on how much time elapsed before the server failed and how much time elapsed before the failed server was restarted. Such calculations can only be made if the absolute time of expiry of the LRA is known.
- 2. In a centralised coordinator based system, if another server takes control of the LRA then the absolute time would be required.
- 3. One could envisage a non centralised implementation that relies on absolute time values to determine when LRAs may be cancelled. In such an approach it is even more important that different clocks are aligned. Failure to align clocks in such a system would result in higher failure rates for LRAs.

If there are edge cases around timing of actions or if local clocks cannot be relied upon then there are risks that different parts of the system may perform conflicting actions. The implementation must strive to minimise these risks but if they do occur then it MUST detect the conflict and force the LRA into one of the failure states and it MUST report the conflict (the actual mechanism by which it does so is unspecified).

Also note that time limits are never absolute with respect to when LRAs are actually cancelled: they are hints to the system that if the time limit is breached then compensation may not be possible and an implementation should move the state of the LRA to cancelling. It is also possible for an implementation to miss a deadline (for whatever reason) and some other part of the system cancels the LRA before it notices. In this scenario there would be a potential conflict since one of the participants is no longer able to compensate. But as mentioned in the introduction to this specification, failure states are permissible but "they must be logged or flagged for the administrator and manual intervention may be necessary to restore an application's consistency".

Leaving an LRA

If a resource method annotated with <code>@Leave</code> is invoked in the context of an LRA and if the bean class has registered a participant with the active LRA, it will be removed from the LRA just before the bean method is entered (and will not be asked to complete or compensate when the LRA is subsequently ended). Even though the method runs without an LRA context, the implementation MUST still make the context available via a JAX-RS header.

Please refer to the javadoc for the Leave annotation for greater detail. Notice that only the LRA_HTTP_CONTEXT_HEADER is required to be present when the resource method is invoked, i.e., there is no requirement for the LRA_HTTP_PARENT_CONTEXT_HEADER to be injected.

An example of this annotation is shown next:

```
@Leave
@Path("/leave")
@PUT
public Response leaveWork(@HeaderParam(LRA_HTTP_CONTEXT_HEADER) URI lraId) {
    // clean up since this participant is no longer associated with the LRA
}
```

Reporting the status of a participant

This specification supports distributed communications amongst services and due to the unreliable nature of networks messages/requests can be lost, delayed, duplicated, etc. and the implementation component responsible for invoking participant completion/compensation logic may lose track of the status of a participant. In this case, ideally it would just resend the completion or compensation notification but if the participant does not support idempotency then it MUST be able to report its status by annotating one of the methods with the <code>@Status</code> annotation which should report the status according to the participant state model by returning one of the ParticipantStatus enum values (github link).

If the participant has already responded successfully to an @Compensate or @Complete method

invocation then it MAY report 410 Gone HTTP status code or in the case of non-JAX-RS method returning ParticipantStatus null.

Let's provide some intuition on this matter with the following example.

Let's have an LRA participant containing methods annotated with <code>@Compensate</code> and <code>@Status</code>. The LRA is cancelled and the LRA implementation tries to invoke the participant's <code>@Compensate</code> method. At that time a network failure happens. The LRA implementation receives a network error as the result of the call. Now it cannot be sure if the <code>@Compensate</code> call passed through and participant has already compensated the work and only the response was lost or if the <code>@Compensate</code> call has not reached the participant at all. As the participant defines the <code>@Status</code> method the LRA implementation MUST invoke it to find the participant's true status (invocation can be processed several times until it succeeds). The participant's <code>@Status</code> method is expected to indicate whether the <code>@Compensate</code> was successfully processed.

- If the participant processed the <code>@Compensate</code> call it may has already forgotten about the LRA identification. Then for JAX-RS participant, the response is 410 Gone. For non-JAX-RS participant, the method returns <code>null</code>. The implementation MUST assume that all required actions are performed and the implementation MUST NOT repeat the invocation.
- If the participant compensated successfully but it has not erased the notion of the LRA identity yet then it may return ParticipantStatus of Compensated. For a JAX-RS participant, it is a body of the response with the return code 200. For the non-JAX-RS participant case, consult the section Non-JAX-RS participant methods (e.g., one option is to provide Compensated as the method return value). The implementation MUST NOT repeat the invocation of the @Compensate method.
- If the <code>@Compensate</code> method was invoked initially but the compensation logic failed, the participant status is <code>FailedToCompensate</code>. The LRA implementation then has to log sufficient information in such situation. For the JAX-RS participant, the response is 200 OK with participant status sent in the response body. For the non-JAX-RS participant case, consult section <code>Non-JAX-RS</code> participant methods about return values. The implementation MUST NOT repeat the invocation of the <code>@Compensate</code> method.
- If the participant has not yet compensated (i.e., the initial invocation of <code>@Compensate</code> did not go through) then the <code>ParticipantStatus</code> will indicate the participant status with <code>Active</code>. The implementation MUST repeat the invocation of the <code>@Compensate</code> method.

Forgetting an LRA

If a participant is unable to complete or compensate immediately (i.e., it has indicated that the request has been accepted and is in progress) or because of a failure (i.e., will never be able to finish) then it must remember the fact (by reporting its status via the <code>@Status</code> method) until explicitly told that it can clean up using this <code>@Forget</code> annotation.

This requirement ensures that the implementation will be able to guarantee the expectations of the LRA protocol under various failure conditions. Only when the implementation is certain that participant has finished will it tell it that it is okay to release any resources it associated with the LRA.

Additionally, if a participant is enlisted in a nested LRA, then it can ask to be notified when the parent LRA closes using this @Forget annotation. This feature is useful since a nested LRA can be

closed independently of its parent but it must retain the ability to compensate until the parent has finished. Typically, a participant would perform clean up actions in this method.

Reactive Support

Implementations are expected to operate correctly when services use the asynchronous and reactive features provided by JAX-RS. In particular, the implementation has no control over which thread the service logic uses to do its work, therefore asynchronous operations may complete on any of:

- the caller thread;
- a managed thread;
- an unmanaged thread.

Furthermore, both the service writer and implementation should be aware that the actual thread used to perform the operation may be used by several requests running concurrently.

It has already been noted that participant completion and compensation callbacks can execute asynchronously but the same must also be true for the business methods that execute in the context of an LRA. It is the responsibility of the implementation to ensure that JAX-RS asynchronous features continue to behave in the presence of these LRAs. The following example shows a resource invocation that runs in the context of a long running action and uses a Java 8 completion stage to return an asynchronous response:

```
@LRA(value = LRA.Type.REQUIRED, // the method must run with an LRA
            end = true, // the LRA must end when the method completes
            cancelOnFamily = Response.Status.Family.SERVER ERROR, // cancel LRA on any
5xx code
            cancelOn = NOT_FOUND) // cancel LRA on 404
    @Path("async-path")
    @POST
    public CompletionStage<Response> asyncInvocationWithLRA(
               @HeaderParam(LRA HTTP CONTEXT HEADER) URI lraId,
               @HeaderParam(LRA_HTTP_PARENT_CONTEXT_HEADER) URI parentLRA) {
        return CompletableFuture.supplyAsync(
                () -> {
                    try {
                        // a long running operation with lraId
                        if (parentLRA != null) { // is the context nested
                            // code which is sensitive to executing with a nested
context goes here
                        }
                        . . .
                        return Response.ok().entity(lraId).build(); // close the LRA
                    } catch (BusinessException ex) {
                        return Response.status(NOT_FOUND).entity(lraId).build(); //
cancel the LRA
                    }
                },
                getExcecutorService()
        );
   }
```

With completion stages it is also possible to complete exceptionally. The following example should run business logic asynchronously in the context of an LRA but the LRA should be cancelled: forcing any registered participant compensation handlers to run:

```
@LRA(value = LRA.Type.REQUIRED, // the method must run with an LRA
         end = true, // the LRA must end when the method completes
         cancelOn = {Response.Status.NOT FOUND}) // cancel on a 404 code
    @Path("completion-stage-exceptionally-lra")
    @POST
    public CompletionStage<Response> asyncInvocationWithException(
               @HeaderParam(LRA_HTTP_CONTEXT_HEADER) URI lraId,
               @HeaderParam(LRA_HTTP_PARENT_CONTEXT_HEADER) URI parentLRA) {
        final CompletableFuture<Response> response = new CompletableFuture<>();
        executorService.submit(() -> {
            if (parentLRA != null) { // is the context nested
                // code which is sensitive to executing with a nested context goes
here
            }
            // execute long running business activity finishing with a NOT FOUND error
            // which causes the LRA to cancel
            response.completeExceptionally(
                    new WebApplicationException(
                        Response.status(Response.Status.NOT_FOUND).entity(lraId).
build()));
       });
        return response;
   }
```

In addition to the use of completion stages, a resource method may also produce asynchronous responses by injecting a JAX-RS AsyncResponse parameter using the JAX-RS OSuspended annotation:

```
@LRA(value = LRA.Type.REQUIRES NEW, // the method must run with an LRA
     end = true) // the LRA must end when the method completes
@Path("asyncresponse-lra")
@POST
public void asyncResponseLRA(@HeaderParam(LRA HTTP CONTEXT HEADER) URI lraId,
                     final @Suspended AsyncResponse ar) {
    executorService.submit(() -> {
        // Notice that since a new LRA was created for running this
        // method ('LRA.Type.REQUIRES_NEW') the context cannot be
        // nested (in contrast to the previous example which did have
        // a nested context).
        //
        // execute long running business activity and resume when done
        ar.resume(Response.ok().entity(lraId).build());
    });
}
```

The previous use cases required a Java executor service, but it is also possible to use other

asynchronous API's. The next snippet shows an LRA consuming an async API using an AWS S3 client:

```
<dependency>
     <groupId>software.amazon.awssdk</groupId>
     <artifactId>s3</artifactId>
     <version>2.0.0-preview-5</version>
</dependency>
```

```
S3AsyncClient client = S3AsyncClient.create();
@LRA(value = LRA.Type.REQUIRES_NEW, end = true)
@Path("completion-stage-lra")
@POST
public CompletionStage<PutObjectResponse> asyncInvocationWithLRA(
        @HeaderParam(LRA_HTTP_CONTEXT_HEADER) URI lraId) {
    return client.putObject(
            PutObjectRequest.builder()
                    .bucket("aws-bucket")
                    .key("keyfile.in")
                    .build(),
            AsyncRequestProvider.fromFile(Paths.get("myfile.in"))
    ).whenComplete((r, e) -> {
        if (e == null) {
            Response.ok().entity(lraId).build();
        } else {
            Response.status(INTERNAL_SERVER_ERROR).entity(lraId).build());
        }
    });
}
```

Finally, here is an example of how to run a non JAX-RS compensation asynchronously:

```
@Compensate
    public CompletionStage<ParticipantStatus> compensate(URI lraId, URI parentId) {
        // the compensation includes two long running operations:
        CompletableFuture<Void> memUpdate = CompletableFuture.runAsync((() -> {/* ...
*/}));
        CompletableFuture<Void> dbUpdate = CompletableFuture.runAsync((() -> {/* ...
*/}));
        CompletableFuture<Boolean> stage1 = memUpdate.handle((s, e) -> e == null);
        CompletableFuture<Boolean> stage2 = dbUpdate.handle((s, e) -> e == null);
        return stage1.thenCombine(stage2, (b1, b2) -> {
            if (b1 && b2) {
                // the memory and db updates finished successfully so report success
                return Compensated;
            }
            // otherwise report that there was a compensation failure
            return FailedToCompensate;
       });
   }
```

Recovery Requirements

This LRA specification provides guarantees of Atomicity, Consistency and Durability of work which places responsibilities on both spec implementers and application writers. Failure points include loss of contact with components managing the life cycle of LRAs and of participants. Application writers need to know how to associate work with an LRA context so that the correct work can be compensated for even after JVM or node crashes. Likewise, infrastructure components may become unavailable and state must survive system failures. The specification is not prescriptive about how an implementation achieves resiliency provided that it obeys the requirements of the specification as laid out in this document.

Release Notes for MicroProfile LRA 1.0

MicroProfile LRA Spec PDF MicroProfile LRA Spec HTML MicroProfile Propagation LRA Javadocs

Key features:

A transaction model which isn't full ACID:

- an activity reflects business interactions
- all scoped work must be compensatable
- · activities are visible to other services
- · when an activity ends all work is either accepted or all work is compensated
- the LRA model defines the triggers for when and where compensation actions are executed
- defines annotations for the safe/transactional execution of activities supporting long running activities involving loosely coupled processes

Supports:

- relaxion of atomicity (using nested transactions);
- locking is optional (⇒ loss of isolation);
- forward progress by allowing work to finish early, to provisionally perform subsets of work (nesting), time bounds, composition of activities

Provides CDI annotations:

Table 1. LRA Annotations

Annotation	Description	JAX-RS
@LRA	Controls the life cycle of an LRA	Yes
@AfterLRA	Notification that an LRA has finished	Yes/Optional

Table 2. Participant Annotations

Annotation	Description	JAX-RS
@Compensate	Indicates that the method should be invoked if the LRA is cancelled.	Optional
@Complete	Indicates that the method should be invoked if the LRA is closed.	Optional
@Leave	Indicates that this class is no longer interested in this LRA.	Yes
@Status	When the annotated method is invoked it should report the status.	Optional

Annotation	Description	JAX-RS
@Forget	The method may release any resources associated with the LRA	Optional

- reactive support:
 - CompletionStage
 - @Suspended AsyncResponse
 - HTTP 202 Accepted response code

To get started, add this dependency to your project:

```
<dependency>
    <groupId>org.eclipse.microprofile.lra</groupId>
    <artifactId>microprofile-lra-api</artifactId>
        <version>${version.microprofile.lra}</version>
        <version>1.0</version>
        <scope>provided</scope>
</dependency>
```

Create a JAX-RS business resource and annotate the methods that you would like to be included in a long running action using the @LRA annotation. Minimally you should define which business method should be run if the LRA is cancelled using the @Compensate annotation.

```
@Path("resource")
public class SimpleParticipant {
    @PUT
    @Path("action")
    @LRA(value = LRA.Type.REQUIRED)
    public Response businessOp(@HeaderParam(LRA_HTTP_RECOVERY_HEADER) URI recoveryId,
                                    @HeaderParam(LRA_HTTP_CONTEXT_HEADER) URI lraId) {
        // perform some business action in the context of the LRA with id lraId
        return Response.ok().build();
    }
    @PUT
    @Path("compensate")
    @Compensate
    public Response compensateWork(@HeaderParam(LRA_HTTP_CONTEXT_HEADER) URI lraId) {
        // compensate for any actions that were performed in the context of the LRA
with id lraId
        return Response.ok().build();
    }
}
```

Appendix 1: Selected Javadoc API Descriptions

LRA Annotation

```
********************************
 * Copyright (c) 2018-2021 Contributors to the Eclipse Foundation
* See the NOTICE file(s) distributed with this work for additional
* information regarding copyright ownership.
* Licensed under the Apache License, Version 2.0 (the "License");
* You may not use this file except in compliance with the License.
* You may obtain a copy of the License at
      http://www.apache.org/licenses/LICENSE-2.0
* Unless required by applicable law or agreed to in writing, software
* distributed under the License is distributed on an "AS IS" BASIS,
* WITHOUT WARRANTIES OR CONDITIONS OF ANY KIND, either express or implied.
* See the License for the specific language governing permissions and
* limitations under the License.
 *************************************
package org.eclipse.microprofile.lra.annotation.ws.rs;
import javax.ws.rs.HeaderParam;
import javax.ws.rs.core.Response;
import org.eclipse.microprofile.lra.annotation.LRAStatus;
import org.eclipse.microprofile.lra.annotation.AfterLRA;
import org.eclipse.microprofile.lra.annotation.Compensate;
import org.eclipse.microprofile.lra.annotation.Complete;
import org.eclipse.microprofile.lra.annotation.Forget;
import org.eclipse.microprofile.lra.annotation.Status;
import java.lang.annotation.ElementType;
import java.lang.annotation.Inherited;
import java.lang.annotation.Retention;
import java.lang.annotation.RetentionPolicy;
import java.lang.annotation.Target;
import java.time.temporal.ChronoUnit;
/**
* An annotation for controlling the lifecycle of Long Running Actions (LRAs).
*
```

```
* 
* This annotation MUST be combined with either the {@link Compensate} or the
* {@link AfterLRA} annotated methods in the same bean class otherwise
* the deployment will be rejected.
* 
* 
* The annotation <b>SHOULD</b> be applied to JAX-RS annotated methods otherwise
* it <b>MAY</b> have no effect. The annotation determines whether or not the
* annotated method will run in the context of an LRA and controls whether or not:
* 
* 
    any incoming context should be suspended and if so if a new one should be
started
    to start a new LRA
    to end any LRA context when the method ends
    to return an error status code without running the annotated method if
        there should have been an LRA context present on the method entry
*
    to cancel the LRA context when the method returns particular HTTP
        status codes
* 
* Some of the above defined LRA operations are performed before the execution
* proceeds to the LRA annotated business method. If any of these LRA operations
* cannot complete the implementation MUST return one of the defined HTTP status
* codes which means that the business method is not invoked. For the definition of
* the allowed status codes and condition in which they are returned please
* see the specification document.
* 
* Newly created LRAs are uniquely identified and the id is referred to as the
* LRA context. The context is passed around using a JAX-RS request/response header
* called {@value #LRA HTTP CONTEXT HEADER}.
* The implementation (of the LRA specification) is expected to manage this context
* and the application developer is expected to declaratively control the creation,
* propagation and destruction of LRAs using this {@link LRA} annotation. When a
* JAX-RS resource method is invoked in the context of an LRA, any JAX-RS client
* requests that it performs will carry the same header so that the receiving
* resource knows that it is inside an LRA context. The behaviour may be overridden
* by manually setting the context header.
* 
* If an LRA is propagated to a resource that is not annotated with any
* particular LRA behavior, then the MicroProfile Config value
<code>mp.lra.propagation.active</code>
* determines how the LRA is propagated. The default of this parameter is
<code>true</code> which
 * means that the LRA will be propagated to outgoing requests.
```

```
* For example, suppose resource <code>A</code> starts an LRA and then performs a JAX-
RS request
 * to resource <code>B</code> which does not contain any LRA annotations. If resource
 * <code>B</code> then performs a JAX-RS request to a third service, <code>C</code>
 * which does contain LRA annotations then the LRA context started at <code>A</code>
must be
* propagated to <code>C</code> (for example, if <code>C</code> uses an annotation to
ioin the LRA,
 * then <code>C</code> must be enlisted in the LRA that was started at
<code>A</code>).
 * 
* 
 * Resource methods can access the LRA context id by inspecting the request headers
 * using standard JAX-RS mechanisms, ie <code>8#64;Context</code> or by injecting it
via the JAX-RS
 * {@link HeaderParam} annotation with value {@value #LRA HTTP CONTEXT HEADER}.
 * This may be useful, for example, for associating business work with an LRA.
 * 
 */
@Inherited
@Retention(value = RetentionPolicy.RUNTIME)
@Target({ElementType.TYPE, ElementType.METHOD})
public @interface LRA {
    /**
     * When a JAX-RS invocation is made with an active LRA, it is made available
     * via an HTTP header field with the following name. The value contains
     * the LRA id associated with the HTTP request/response and it is of type {@link
java.net.URI}.
     */
    String LRA HTTP CONTEXT HEADER = "Long-Running-Action";
    /**
     * The header name holding the LRA context of an LRA that has finished - to be
    * used in conjunction with the {@link AfterLRA} annotation.
    String LRA HTTP ENDED CONTEXT HEADER = "Long-Running-Action-Ended";
    /**
     * When an implementation of the LRA specification invokes any of the
     * participant callbacks (namely {@link Compensate}, {@link Complete},
     * {@link Status}, {@link Forget}, and {@link AfterLRA}) in the context
     * of a nested LRA it must ensure that the parent LRA is made available
     * via an HTTP header field with the following name. The value contains
     * the parent LRA context associated with the HTTP request/response and
     * it is of type {@link java.net.URI}.
    String LRA_HTTP_PARENT_CONTEXT_HEADER = "Long-Running-Action-Parent";
    /**
```

```
* the name of the HTTP header field that contains a recovery URI corresponding
     * to a participant enlistment in an LRA. The value is of type {@link
java.net.URI}.
    */
    String LRA_HTTP_RECOVERY_HEADER = "Long-Running-Action-Recovery";
    /**
     * 
          The {@link Type} element of the LRA annotation indicates whether a resource
method
          is to be executed within the context of an LRA.
     * 
     *
     * 
     *
          If the method is to run in the context of an LRA and the annotated class
          also contains a method annotated with {@link Compensate}
          then the resource will be enlisted with the LRA. Enlisting with an LRA
     *
     *
          means that the resource MUST be notified when the current LRA is later
     *
          cancelled. The resource can also receive notifications when the LRA is
     *
          closed if it additionally defines a method annotated with {@link Complete}.
     *
          The specification does not mandate when these notifications are issued
     *
          but it does guarantee that they will eventually be sent. Under failure
     *
          conditions the system will keep retrying until it is certain that all
          participants have been successfully notified.
     * 
     *
     * 
          If the method is to run in the context of an LRA and the annotated class
          also contains a method annotated with {@link AfterLRA}
     *
          then the resource will also be notified of the final state of the LRA.
     * 
     *
     * 
          The element values {@link LRA.Type#REQUIRED} and
          {@link LRA.Type#REQUIRES NEW} can start new LRAs.
     * 
     *
     * 
          If the method runs in the context of an LRA then the application
          can control whether or not it is closed when the method finishes using
     *
          the {@link LRA#end()} element.
     * 
     *
     * 
          When an LRA is present, its identifier is made available to
     *
          the business logic in the JAX-RS request and response headers with the
          name {@value #LRA HTTP CONTEXT HEADER} of type {@link java.net.URI}.
     * 
     *
     * @return the type of behaviour expected when the annotated method is executed.
```

```
Type value() default Type.REQUIRED;
enum Type {
   /**
    * 
          If called outside an LRA context the invoked method will run with a
          new context.
    * 
    *
    * 
          If called inside an LRA context the invoked method will run with the
          same context.
    * 
    */
   REQUIRED,
   /**
    * 
         If called outside an LRA context the invoked method will run with a
          new context.
    * 
    *
    * 
          If called inside an LRA context the invoked method will run with a
          new context. The original context is ignored.
    * 
    */
   REQUIRES_NEW,
   /**
    * 
          If called outside an LRA context the method is not executed and a
          <code>412 Precondition Failed</code> HTTP status code is returned
          to the caller.
    * 
    * 
          If called inside a transaction context the resource method execution
          will then continue within that context.
    * 
    */
   MANDATORY,
   /**
    * 
           If called outside an LRA context the resource method execution
    *
           must then continue outside an LRA context.
      *
    *
      >
          If called inside an LRA context the resource method execution
```

```
must then continue with the same LRA context.
        * 
        */
       SUPPORTS,
       /**
        * 
              The resource method is executed without an LRA context.
        * 
        */
       NOT_SUPPORTED,
       /**
        * 
              If called outside an LRA context, i.e., {@link
#LRA_HTTP_CONTEXT_HEADER} is not present,
              the resource method execution must then continue outside an LRA
context.
        * 
        *
        * 
              If called inside an LRA context, i.e., {@link #LRA_HTTP_CONTEXT_HEADER}
is present referring
              to an active, inactive or non-existent LRA, the method is not executed
and a
              <code>412 Precondition Failed</code> HTTP status code is returned
              to the caller.
        * 
        */
       NEVER,
       /**
        * 
              An LRA (called the child) can be scoped within an existing LRA
        *
               (called the parent) using the NESTED element value. A new LRA will be
              created even if there is already one present when the method is
invoked,
              i.e., these LRAs will then either be top-level or nested automatically
        *
              depending upon the context within which they are created. If invoked
        *
              without a context, the new LRA will be top level. If invoked with an
        *
              LRA present, a new nested LRA is started whose outcome depends upon
        *
              whether or not the enclosing LRA is closed or cancelled.
        *
              The id of the parent LRA MUST be present in the header with the name
              {@value
org.eclipse.microprofile.lra.annotation.ws.rs.LRA#LRA_HTTP_PARENT_CONTEXT_HEADER}
              and the value is of type {@link java.net.URI}.
        * 
        *
        * 
              A nested LRA is treated just like any other LRA with respect to
participant
```

```
enlistment. When an invocation results in the creation of a nested LRA
that
              LRA becomes the "current context" and any further operations performed
by
         *
              the method will be executed with that context. The semantics of nested
LRAs
              follows previous transactions models:
         * 
         * <0l>
         *
              A nested LRA can close or cancel independently of its parent.
         *
              A nested LRA which has closed must retain the ability to cancel the
              effects if the the parent cancels. This requirement must be enforced
              by participants.
              If a nested LRA cancels then all of its children must effectively
cancel
               (even if they have previously been asked to close - see 2)
         *
              If a nested LRA closes then it, and all of its children, must close
         *
               (but retain the ability to later cancel - see 2).
         * 
         * 
         *
              Downstream LRAs will only be part of this nesting hierarchy if the
         *
              downstream methods carry the NESTED element, otherwise they are
         *
               independent of the current nested LRA.
         * 
        *
        * 
              The reason why the model does not allow a cancelled nested LRA to be
closed
              is because the business activity has already been compensated for which
means
              there is no longer any outstanding work in need of completion.
         * 
         * 
              On the other hand it does make sense to cancel the effects of a
         *
              closed nested LRA since the work has been done and there is
              something that can be compensated for. In this case the LRA
         *
              method invocation is allowed to proceed only if the participant
         *
              is already enlisted with the LRA, otherwise the method invocation
         *
              is rejected using a <code>412 Precondition Failed</code> HTTP
         *
              status code. If the method invocation causes the LRA to close
         *
              then the {@link Complete} annotated method, if present,
         *
              <i>i>is not</i> called again. If the LRA method causes the LRA
         *
              to cancel then the nested LRA is moved to the
         *
              {@link LRAStatus#Cancelling}
         *
              state and the {@link Compensate} callback will be invoked.
        * 
        * 
              Therefore, as a consequence of requirement 2, any activities performed
in
         *
              the context of a closed nested LRA must remain compensatable until the
              top level parent LRA finishes. So if the nested LRA is closed the
```

```
participants registered with it will be asked to complete, but if
        *
              the top level parent LRA is then told to cancel the nested participants
        *
              will be told to compensate. This implies that the nested participants
              must be aware that they are nested and the JAX-RS header with the
              name {@value
org.eclipse.microprofile.lra.annotation.ws.rs.LRA#LRA HTTP PARENT CONTEXT HEADER}
              is guaranteed to hold the parent context whenever a nested LRA is being
propagated.
        * 
        *
        * 
              A participant which has completed can determine when the top level
        *
              parent has closed by providing a {@link Forget} callback handler.
        *
              When this method is called there is no longer a requirement to
        *
              maintain the ability to reverse the effects of a closed nested LRA.
        *
              This can be used by the participant to clean up any resources it used
        *
              to implement this guarantee.
        * 
        *
        * 
        *
              Note that it is possible for the same resource to be registered with
        *
              both the parent and the child LRAs and in this case it will be asked
              to complete or compensate twice, once with the nested context and a
              second time with the parent context. The order in which the two
callbacks
              are invoked is undefined.
        * 
        * 
        *
              Note that the elements of the LRA annotation always apply to the
              LRA context used to execute the annotated method. Thus elements
        *
              such as {@link #timeLimit()}, {@link #timeUnit()}, {@link #cancelOn()},
        *
              {@link #cancelOnFamily()} and {@link #end()} will always be applied to
        *
              the nested or top level LRA.
        */
       NESTED
   }
   /**
    * 
    * If the annotated method runs with an LRA context then this element determines
    * the period for which the LRA will remain valid. When this period has
    * elapsed the LRA becomes eligible for cancellation. The units are
    * specified in the {@link LRA#timeUnit()} element.
    * A value of zero indicates that the LRA will always remain valid.
    * 
    * 
          Methods running with an active LRA context must be resilient to it being
          cancelled while the method is still executing.
    *
```

```
* Oreturn the period for which the LRA is guaranteed to run for before
* becoming eligible for cancellation.
*/
long timeLimit() default 0;
* @return the unit of time that the {@link LRA#timeLimit()} element is
* measured in.
*/
ChronoUnit timeUnit() default ChronoUnit.SECONDS;
/**
* 
* If the annotated method runs with an LRA context then this element determines
* whether or not it is closed when the method returns. If the element has the
* value {@literal true} then the LRA will be ended and all participants that
* have the {@link Complete} annotation MUST eventually be asked to complete.
* If the element has the value {@literal false} then the LRA will not be ended
* when the method finishes.
* 
* 
* If the <code>end</code> value is set to {@literal false} but the annotated
* method finishes with a status code that matches any of the values specified
* in the {@link #cancelOn()} or {@link #cancelOnFamily()} elements
* then the LRA will be cancelled. In other words, the
* {@link #cancelOn()} and {@link #cancelOnFamily()} elements take precedence
* over the <code>end</code> element.
* 
* @return true if an LRA that was active when the method ran should be closed
* when the method execution finishes.
boolean end() default true;
/**
* 
* The cancelOnFamily element can be set to indicate which families of
* HTTP response codes will cause the current LRA to cancel. If the LRA
* has already been closed when the annotated method returns then this
* element is silently ignored, Cancelling an LRA means that all
* participants will eventually be asked to compensate (by having
* their {@link Compensate} annotated method invoked).
* 
* 
* If a JAX-RS method is annotated with this element and the method
* returns a response code which matches any of the specified families
* then the LRA will be cancelled. The method can return status codes
* in a {@link Response} or via a JAX-RS exception mappper.
*
```

```
* @return the {@link javax.ws.rs.core.Response.Status.Family} status families
that will cause
     * cancellation of the LRA
     */
    Response.Status.Family[] cancelOnFamily() default {
        Response.Status.Family.CLIENT_ERROR, Response.Status.Family.SERVER_ERROR
    };
    /**
     * 
     * The cancelOn element can be set to indicate which HTTP response
     * codes will cause the current LRA to cancel. If the LRA
     * has already been closed when the annotated method returns then this
     * element is silently ignored, Cancelling an LRA means that all
     * participants will eventually be asked to compensate (by having
     * their {@link Compensate} annotated method invoked).
     * 
     * 
     * If a JAX-RS method is annotated with this element and the method
     * returns a response code which matches any of the specified status
     * codes then the LRA will be cancelled. The method can return status
     * codes in a {@link Response} or via a JAX-RS exception mappper.
     * 
     * @return the {@link javax.ws.rs.core.Response.Status} HTTP status codes that
will cause
     * cancellation of the LRA
     */
    Response.Status[] cancelOn() default {};
}
```

Leave Annotation

```
************************************
* Copyright (c) 2018-2021 Contributors to the Eclipse Foundation
* See the NOTICE file(s) distributed with this work for additional
* information regarding copyright ownership.
* Licensed under the Apache License, Version 2.0 (the "License");
* You may not use this file except in compliance with the License.
* You may obtain a copy of the License at
      http://www.apache.org/licenses/LICENSE-2.0
* Unless required by applicable law or agreed to in writing, software
* distributed under the License is distributed on an "AS IS" BASIS,
* WITHOUT WARRANTIES OR CONDITIONS OF ANY KIND, either express or implied.
* See the License for the specific language governing permissions and
* limitations under the License.
 package org.eclipse.microprofile.lra.annotation.ws.rs;
import java.lang.annotation.ElementType;
import java.lang.annotation.Retention;
import java.lang.annotation.RetentionPolicy;
import java.lang.annotation.Target;
/**
* 
* If a resource method is annotated with <code>8#64;Leave</code> and is invoked in
the context of
* an LRA and if the bean class has registered a participant with that LRA then
* it will be removed from the LRA just before the bean method is entered.
* The participant can forget about this LRA, in particular it will not
* be asked to complete or compensate when the LRA is subsequently ended.
* Even though the method runs without an LRA context, the implementation
* MUST still make the context available via a JAX-RS header and any outgoing
* JAX-RS invocations performed by the method will still carry the context that
* the participant has just left. Therefore the business logic must be
* careful about any JAX-RS invocations it makes in the body of the annotated
* method which may result in other resources being enlisted with the LRA.
* 
* If the resource method (or class) is also annotated with <code>8#64;LRA</code> the
* execute with the context dictated by the <code>8#64;LRA</code> annotation. If this
* <code>8#64;LRA</code> annotation
```

```
* results in the creation of a new LRA then the participant will still be removed
* from the incoming context and will be enlisted with the new context (and the method
* will execute with this new context). Note that in this case the context exposed in
* the <code>8#64;LRA_HTTP_CONTEXT_HEADER</code> JAX-RS header will be set to the new
LRA (and
* not the original one), i.e., the original context will not be available to the
business logic.
* 
* 
* Also note that it is not possible to join or leave an LRA that has already
* been asked to cancel or close since that would conflict with the
* the participant state model as defined in the LRA specification.
* 
* 
* Leaving a particular LRA has no effect on any other LRA - i.e., the same
* resource can be enlisted with many different LRAs and leaving one
* particular LRA will not affect its participation in any of the other
* LRAs it has joined.
* 
*/
@Retention(RetentionPolicy.RUNTIME)
@Target({ElementType.METHOD})
public @interface Leave {
}
```

Compensate Annotation

```
***********************************
* Copyright (c) 2018-2021 Contributors to the Eclipse Foundation
* See the NOTICE file(s) distributed with this work for additional
* information regarding copyright ownership.
* Licensed under the Apache License, Version 2.0 (the "License");
* You may not use this file except in compliance with the License.
* You may obtain a copy of the License at
      http://www.apache.org/licenses/LICENSE-2.0
* Unless required by applicable law or agreed to in writing, software
* distributed under the License is distributed on an "AS IS" BASIS,
* WITHOUT WARRANTIES OR CONDITIONS OF ANY KIND, either express or implied.
* See the License for the specific language governing permissions and
* limitations under the License.
package org.eclipse.microprofile.lra.annotation;
import org.eclipse.microprofile.lra.annotation.ws.rs.LRA;
import java.lang.annotation.ElementType;
import java.lang.annotation.Retention;
import java.lang.annotation.RetentionPolicy;
import java.lang.annotation.Target;
/**
* If a resource method executes in the context of an LRA and if the containing
* class has a method annotated with <code>8#64;Compensate</code> then this
* method will be invoked if the LRA is cancelled. The resource should attempt to
* compensate for any actions it performed in the context of the LRA.
* If the annotation is present on more than one method then an arbitrary one
* will be chosen. The LRA specification makes no guarantees about when
* Compensate method will be invoked, just that it will eventually be called.
* 
* 
* In the case where the ability to compensate the Long Running Action is time
bounded, you can limit the lifespan
* of the Long Running action by providing values for the {@link LRA#timeLimit()} and
{@link LRA#timeUnit()} attributes.
* When the time limit is reached the LRA becomes eligible for automatic cancellation.
*
```

```
* If the annotation is applied to a JAX-RS resource method then the request
* method MUST be {@link javax.ws.rs.PUT}. The LRA context of the currently
* running LRA can be obtained by inspecting the incoming JAX-RS headers. If
* this LRA is nested then the parent LRA MUST be present in the header with the name
* {@link LRA#LRA HTTP PARENT CONTEXT HEADER}
* and the header value will be of type {@link java.net.URI}.
* 
* 
* If the annotated method is not a JAX-RS resource method then the LRA context of the
currently
* running LRA and its parent LRA (if it is nested) can be obtained by adhering to
* predefined method signatures as defined in the LRA specification document.
* For example,
* 
* 
      <code>
         8#64;Compensate
         public void compensate(URI lraId, URI parentId) { ...}
* 
* 
* would be a valid compensation method declaration. If an invalid signature is
detected,
* the implementation of this specification MUST prohibit successful startup of the
application
* (e.g. with a runtime exception).
* 
* If the participant cannot compensate immediately then it must report that the
* compensation request was received and that the compensation is in progress by
* either returning a future (such as
* {@link java.util.concurrent.CompletionStage}) which will eventually report
* one of the final states, or a <code>202 Accepted</code> JAX-RS response code or,
* in the case of non JAX-RS resource methods, by returning
* {@link ParticipantStatus#Compensating} (see the specification
* document for more details).
* 
*
* Note that according to the state model defined by {@link LRAStatus}, it is not
possible
* to receive compensation notifications after an LRA has been asked to cancel.
* Therefore combining this annotation with an <code>&#64;LRA</code> annotation that
* start a new LRA will result in a <code>412 PreCondition Failed</code> JAX-RS
response
```

```
* code. On the other hand, combining it with an <code>&#64;LRA</code> annotation that
* begins a new LRA can in certain use cases make sense, but in this case, the LRA
* that this method is being asked to compensate for will be unavailable.
* 
* 
* If the method is a JAX-RS resource method (or is a non JAX-RS method
* annotated with <code>8#64;Compensate</code> with return type
* <code>javax.ws.rs.core.Response</code>) then the following are the only
* valid response codes:
* 
*
   summary="Valid JAX-RS compensation response codes">
* <caption>
    <span>JAX-RS Compensation Response Codes</span>
    <span>&nbsp;</span>
* </caption>
* 
  Code
  Response Body
* Meaning
* 
* 
 200
   Empty
* The resource has successfully compensated
* 
* 
* 202
  Empty
   The resource is still attempting compensation
* 
* 
  409
   {@link ParticipantStatus} enum value
   The resource has failed to compensate.
   The payload contains the reason for the failure.
   A participant MUST remember this state until its
   {@link Forget} method is called.
   The actual value is not important but it MUST
   correspond to a valid {@link ParticipantStatus} enum value. For example,
   if compensation was not possible because the resource already
   completed (without being asked to) then a value such as
   {@link ParticipantStatus#Completed} would be appropriate or
   if it was due to a generic failure then
   {@link ParticipantStatus#FailedToCompensate} would be valid.
   >
   Note that the
   actual state as reported by the {@link Status} method MUST
```

```
* be {@link ParticipantStatus#FailedToCompensate}
 * 
 * 
   410
 * Empty
 * The resource does not know about the LRA
 * 
* 
* 
 * The implementation will handle the return code 410 in the same way
* as the return code 200. Specifically, when the implementation calls the Compensate
* as a result of the LRA being cancelled and the participant returns the code
* 410, the implementation assumes that the action is compensated and the participant
returned
* a 410 since participant is allowed to forget about an action which is completely
* handled by the participant.
 * 
* 
* If any other code is returned (or, in the 409 case, the body does not
* correspond to a valid state) then the implementation SHOULD either keep
* retrying or attempt to discover the status by calling the
* {@link Status} method if present or a combination of both.
* If the implementation stops retrying then it SHOULD log a warning.
* An example scenario where the implementation might attempt to invoke the
* compensate method twice and the status method is as follows:
* 
*
* 
* The implementation invokes the compensate method via JAX-RS.
* The JAX-RS server returns a 500 code (i.e., the notification does not reach the
participant).
 * If there is a status method then the implementation uses that to get the
current
* state of the participant. If the status is Active then the implementation may
* infer that the original request never reached the participant so it is safe to
* reinvoke the compensate method.
* 
*/
@Retention(RetentionPolicy.RUNTIME)
@Target({ElementType.METHOD})
public @interface Compensate {
}
```

Complete Annotation

```
*************************
* Copyright (c) 2018-2021 Contributors to the Eclipse Foundation
* See the NOTICE file(s) distributed with this work for additional
* information regarding copyright ownership.
* Licensed under the Apache License, Version 2.0 (the "License");
* You may not use this file except in compliance with the License.
* You may obtain a copy of the License at
      http://www.apache.org/licenses/LICENSE-2.0
* Unless required by applicable law or agreed to in writing, software
* distributed under the License is distributed on an "AS IS" BASIS,
* WITHOUT WARRANTIES OR CONDITIONS OF ANY KIND, either express or implied.
* See the License for the specific language governing permissions and
* limitations under the License.
 package org.eclipse.microprofile.lra.annotation;
import org.eclipse.microprofile.lra.annotation.ws.rs.LRA;
import java.lang.annotation.ElementType;
import java.lang.annotation.Retention;
import java.lang.annotation.RetentionPolicy;
import java.lang.annotation.Target;
/**
* If a resource method executes in the context of an LRA and if the containing
* class has a method annotated with <code>&#64;Complete</code> (as well as method
* annotated with <code>8#64;Compensate</code>) then this Complete
* method will be invoked if the LRA is closed. The resource should attempt to
* perform any clean up activities relating to any actions it performed in the
* context of the LRA.
* If the annotation is present on more than one method then an arbitrary one
* will be chosen. The LRA specification makes no guarantees about when the
* Complete method will be invoked, just that it will eventually be called.
* 
* 
* In the case where the ability to complete the Long Running Action is time bounded,
* you can limit the lifespan of the Long Running action by providing values for the
* {@link LRA#timeLimit()} and {@link LRA#timeUnit()} timeUnit} attributes. When the
* time limit is reached the LRA becomes eligible for automatic cancellation.
*
```

```
* 
* If the annotation is applied to a JAX-RS resource method then the request
* method MUST be {@link javax.ws.rs.PUT}. The id of the currently
* running LRA can be obtained by inspecting the incoming JAX-RS headers. If
* this LRA is nested then the parent LRA MUST be present in the header with the name
* {@link LRA#LRA_HTTP_PARENT_CONTEXT_HEADER} and the header value will be of type
* {@link java.net.URI}.
* 
* 
* If the annotated method is not a JAX-RS resource method then the id of the
* running LRA and its parent LRA (if it is nested) can be obtained by adhering to
* predefined method signatures as defined in the LRA specification document.
* For example,
* 
 * 
      <code>
         8#64;Complete
         public void complete(URI lraId, URI parentId) { ...}
      </code>
* 
* 
* would be a valid completion method declaration. If an invalid signature is detected
* the implementation of this specification MUST prohibit successful startup of the
application
* (e.g. with a runtime exception).
* 
* If the participant cannot complete immediately then it must report that
* completion is in progress by either returning a future (such as
* {@link java.util.concurrent.CompletionStage}) which will eventually report
* one of the final states, or a <code>202 Accepted</code> JAX-RS response code or,
* in the case of non JAX-RS resource methods, by returning
* {@link ParticipantStatus#Completing} (see the specification
* document for more details).
* 
* 
* Note that according to the state model defined by {@link LRAStatus}, it is not
possible
* to receive completion notifications after an LRA has been asked to close.
* Therefore combining this annotation with an <code>&#64;LRA</code> annotation that
* start a new LRA will result in a <code>412 PreCondition Failed</code> JAX-RS
response
 * code. On the other hand, combining it with an <code>&#64;LRA</code> annotation that
```

```
* begins a new LRA can in certain use cases make sense, but in this case the LRA
* that this method is being asked to complete for will be unavailable.
* 
* 
* If the method is a JAX-RS resource method (or is a non JAX-RS method
* annotated with <code>8#64;Complete</code> with return type
* <code>javax.ws.rs.core.Response</code>) then the following are the only
* valid response codes:
* 
*
*
   summary="Valid JAX-RS completion response codes">
* <caption><span>JAX-RS Completion Response Codes</span><span>&nbsp;</span></caption>
* 
* Code
  Response Body
* Meaning
* 
* 
  200
* Empty
   The resource has successfully completed
* 
* 
  202
* Empty
* The resource is still attempting completion
* 
* 
   409
   {@link ParticipantStatus} enum value
   The resource has failed to complete.
   The payload contains the reason for the failure.
   A participant MUST remember this state until its
   {@link Forget} method is called.
*
   The actual value is not important but it MUST
   correspond to a valid {@link ParticipantStatus} enum value. For example,
   if completion was not possible because the resource already
   compensated (without being asked to) then a value such as
*
   {@link ParticipantStatus#Compensated} would be appropriate or
   if it was due to a generic failure then
   {@link ParticipantStatus#FailedToComplete} would be valid.
   If the response body does not contain a valid status then the
   implementation MUST either reinvoke the method or discover the
   status using the {@link Status} annotation if present.
   Note that the actual state as reported by the {@link Status} method MUST
   be {@link ParticipantStatus#FailedToComplete}
*
```

```
* 
   410
 * Empty
 * The resource does not know about the LRA
 * 
 * 
 * 
 * The implementation will handle the return code 410 in the same way
 * as the return code 200. Specifically, when the implementation calls the Complete
method
 * as a result of the LRA being closed and the participant returns the code
 * 410, the implementation assumes that the action is completed and participant
returns
 * a 410 since participant is allowed to forget about an action which is completely
 * handled by the participant.
 * 
 * 
 * If any other code is returned (or, in the 409 case, the body does not
 * correspond to a valid state) then the implementation SHOULD either keep
 * retrying or attempt to discover the status by calling the
 * {@link Status} method if present or a combination of both.
 * If the implementation stops retrying then it SHOULD log a warning.
 * An example scenario where the implementation might attempt to invoke the
 * complete method twice and the status method is as follows:
 * 
 * <0l>
 * The implementation invokes the complete method via JAX-RS.
 * The JAX-RS server returns a 500 code (i.e., the notification does not reach the
participant).
 * If there is a status method then the implementation uses that to get the
current
 * state of the participant. If the status is Active then the implementation may
 * infer that the original request never reached the participant so it is safe to
 * reinvoke the complete method.
 * 
 */
@Retention(RetentionPolicy.RUNTIME)
@Target({ElementType.METHOD})
public @interface Complete {
}
```

Status Annotation

```
*************************
* Copyright (c) 2018-2021 Contributors to the Eclipse Foundation
* See the NOTICE file(s) distributed with this work for additional
* information regarding copyright ownership.
* Licensed under the Apache License, Version 2.0 (the "License");
* You may not use this file except in compliance with the License.
* You may obtain a copy of the License at
      http://www.apache.org/licenses/LICENSE-2.0
* Unless required by applicable law or agreed to in writing, software
* distributed under the License is distributed on an "AS IS" BASIS,
* WITHOUT WARRANTIES OR CONDITIONS OF ANY KIND, either express or implied.
* See the License for the specific language governing permissions and
* limitations under the License.
 package org.eclipse.microprofile.lra.annotation;
import org.eclipse.microprofile.lra.annotation.ws.rs.LRA;
import javax.ws.rs.core.Response;
import java.lang.annotation.ElementType;
import java.lang.annotation.Retention;
import java.lang.annotation.RetentionPolicy;
import java.lang.annotation.Target;
/**
* 
* The LRA specification supports distributed communications amongst software
* components and due to the unreliable nature of networks,
* messages/requests can be lost, delayed, duplicated, etc., so the
* implementation component responsible for invoking {@link Compensate}
* and {@link Complete} annotated methods may lose track of the status of
* a participant. In this case, ideally it would just resend the completion
* or compensation notification but if the participant (the class that
* contains the Compensate and Complete annotations) does not
* support idempotency then it must be able to report its status by
* by annotating one of the methods with this <code>8#64;Status</code> annotation.
* The annotated method should report the status according to one of the
* {@link ParticipantStatus} enum values.
* 
* 
* If the annotation is applied to a JAX-RS resource method then the request
```

```
* method MUST be {@link javax.ws.rs.GET}. The context of the currently
* running LRA can be obtained by inspecting the incoming JAX-RS headers. If
* this LRA is nested then the parent LRA MUST be present in the header with the name
* {@link LRA#LRA_HTTP_PARENT_CONTEXT_HEADER}
* and value is of type {@link java.net.URI}.
* 
* 
* If the annotated method is not a JAX-RS resource method, the context of the
* running LRA can be obtained by adhering to a predefined method signature as
* defined in the LRA specification document. Similarly the method may determine
* whether or not it runs with a nested LRA by providing a parameter to hold the
parent context.
* For example,
* 
*
* 
      <code>
           8#64;Status
           public void status(URI lraId, URI parentId) { ...}
      </code>
* 
* 
* would be a valid status method declaration. If an invalid signature is detected
* the implementation of this specification MUST prohibit successful startup of the
application
* (e.g., with a runtime exception).
* 
* 
* If the participant has already responded successfully to an invocation
* of the {@link Compensate} or {@link Complete} method then it may
* report <code>410 Gone</code> HTTP status code or in case of
* non-JAX-RS method returning {@link ParticipantStatus} to return <code>null</code>.
* 
*
* 
* Since the participant generally needs to know the id of the LRA in order
* to report its status there is generally no benefit to combining this
* annotation with the <code>&#64;LRA</code> annotation (though it is not prohibited).
* 
* If the method is a JAX-RS resource method (or is a non JAX-RS method
* annotated with <code>8#64; Status</code> with return type
* {@link Response}) then the following are the only
* valid response codes:
*
```

```
* 
* summary="Valid JAX-RS response codes for Status methods">
* <caption><span>JAX-RS Response Codes For Status
Methods</span><span>&nbsp;</span></caption>
* 
   Code
   Response Body
  Meaning
* 
* 
  200
  {@link ParticipantStatus} enum value
* The current status of the participant
* 
* 
* 202
* Empty
* The resource is attempting to determine the status and
* the caller should retry later
* 
* 
* 410
* Empty
* The method does not know about the LRA
* 
* 
* 
* The implementation will handle the return code 410 in the same way
* as the return code 200. Specifically, when the implementation calls the Status
* after it has called the Complete or Compensated method and received a response
which indicates
* that the process is in progress (with a return code 202, for example). The response
code 410
* which is received when calling this Status annotated method, MUST be interpreted by
the implementation
* that the process is successfully completed and the participant already forgot about
the LRA.
* 
*/
@Retention(RetentionPolicy.RUNTIME)
@Target({ElementType.METHOD})
public @interface Status {
}
```

ParticipantStatus

```
*************************
* Copyright (c) 2018-2021 Contributors to the Eclipse Foundation
* See the NOTICE file(s) distributed with this work for additional
* information regarding copyright ownership.
* Licensed under the Apache License, Version 2.0 (the "License");
* You may not use this file except in compliance with the License.
* You may obtain a copy of the License at
      http://www.apache.org/licenses/LICENSE-2.0
* Unless required by applicable law or agreed to in writing, software
* distributed under the License is distributed on an "AS IS" BASIS,
* WITHOUT WARRANTIES OR CONDITIONS OF ANY KIND, either express or implied.
* See the License for the specific language governing permissions and
* limitations under the License.
 ***********************************
package org.eclipse.microprofile.lra.annotation;
import org.eclipse.microprofile.lra.annotation.ws.rs.Leave;
/**
* A representation of the status of a participant according to a
* participant state model:
* The initial state {@link #Active} is entered when a participant is first
* associated with a Long Running Action.
* The state {@link #Compensating} is entered when a compensate
* notification is received (which indicates that the associated
* LRA was cancelled). The transition to end state {@link #Compensated}
* should occur when the participant has compensated for any actions
* it performed when the LRA was executing. If compensation is not,
* and will never be, possible then the final state of {@link #FailedToCompensate}
* is entered and the participant cannot leave this state until it receives
* a {@link Forget} notification.
* The state {@link #Completing} is entered when a complete
* notification is received (which indicates that the associated
* LRA was closed). This state is followed by the {@link #Completed}
* or {@link #FailedToComplete} state depending upon whether the participant
* was or was not able to tidy up.
* Note that a particant can leave this state model via the {@link Leave}
 * annotation provided that the associated LRA is in the state
```

```
* {@link LRAStatus#Active}.
 * The name value of the enum should be returned by participant methods marked
 * with the {@link Status}, {@link Compensate} and {@link Complete} annotations.
public enum ParticipantStatus {
    /**
     * The participant has not yet been asked to Complete or Compensate
     */
    Active,
    /**
     * The participant is currently compensating for any work it performed
    Compensating,
     * The participant has successfully compensated for any work it performed
    Compensated,
    /**
     * The participant was not able to compensate for the work it performed (and it
must
     * remember it could not compensate until such time that it receives a forget
     * message ({@link Forget})
     */
    FailedToCompensate,
    /**
     * The participant is tidying up after being told to complete
    Completing,
    /**
     * The participant has confirmed that is has completed any tidy-up actions
     */
    Completed,
    /**
     * The participant was unable to tidy-up
    FailedToComplete,
}
```